





### We are

An expert preclinical CRO delivering services for metabolic disorders and dedicated R&D studies to evaluate your drugs targeting, founded in 2003. We offer a wide range of tests to demonstrate the effectiveness of our clients' drug candidates.

#### **ABOUT 20 YEARS OF EXPERTISE**

specializing in obesity, type 2 diabetes, NASH / Fibrosis, diabetic nephropathy, inflammation, dyslipidemia and cardiovascular diseases for preclinical drug development, post launched studies and consulting.

We built our expertise over the years by developing innovative and predictive animal nutritional models to accelerate your drug discovery.





# More than 10 of top 15 international biotech and pharma companies choose Physiogenex and gave the best chance of success to their lead compounds





Physiogenex and Cardiomedex

Innovative twin sister-CRO companies to evaluate your drugs on cardiometabolic disorders





- Physio-pathological predictive models
- Customized preclinical pharmacology studies
- In vitro, ex vivo, in vivo exploration







### **Benefits of our** synergies

INVENTIVA AND LANIFIBRANOR: an example of unique synergy between Physiogenex and Cardiomedex

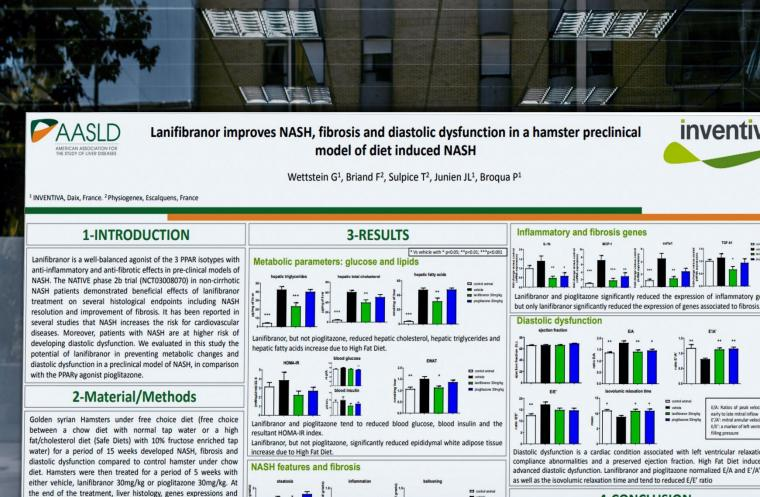
#### HIGH-VALUE RESULTS

Lanifibranor improves NASH, fibrosis and diastolic dysfunction in a Golden Syrian hamster model of diet induced obesity and NASH.

This new study realized at Physiogenex generated data that further support the development of Lanifibranor as a treatment for patients with NASH who are at cardiometabolic risk.

This leading anti-NASH drug is now evaluated in phase III (NATiV3).





High Fat diet produced a significant increase in steatosis, liver inflammation and fibrosis

Lanifibranor, but not pioglitazone, significantly decreased steatosis, inflammation,

fibrosis and consequently the total score taking into account the 3 NASH features and

but not ballooning.

biochemical analysis were performed. Diastolic dysfunction was evaluated by echocardiography and defined as an absence of

change in left ventricular ejection fraction, an increase in E/A and

E/E' ratio and a decrease in E'/A' ratio as well as in isovolumic

Group 1: control chow diet + vehicle p.o. QD; n=10

Group 2: Free choice diet + vehicle p.o. QD; n=10

Group 3: Free choice diet + lanifibranor p.o. QD; n=10

Group 4: Free choice diet + pioglitazone p.o. QD; n=10

compliance abnormalities and a preserved ejection fraction. High Fat Diet induced an advanced diastolic dysfunction. Lanifibranor and pioglitazone normalized E/A and E'/A' ratio

inventiva

4-CONCLUSION

Lanifibranor but not pioglitazone led to improvement in NASH and fibrosis suggesting that a panPPAR activation leads to a greater efficacy than a PPARy activation alone for the treatment of NASH-related liver features. Lanifibranor also markedly and significantly improved diastolic dysfunction similarly to pioglitazone. Activation of PPARy is therefore sufficient to correct the diastolic dysfunction in this model. However Lanifibranor as a pan-PPAR activator has the potential to limit the development of diastolic dysfunction via its beneficial effect on NASH but also by a direct effect on diastolic dysfunction through its PPARy component. This new data further support the development of lanifibranor as a treatment for patients with NASH who are at risk for cardiovascular diseases.

#### Contact information

Dr. Guillaume Wettstein

Guillaume.wettstein@inventivapharma.com

## A management team of experience & expertise



Thierry Sulpice, Ph.D

#### CEO, CSO, Founder

- 9 years at Sanofi –Aventis
- In charge of drug discovery optimization and preclinical development for projects targeting the cardiometabolic syndrome.
- PhD in Physiology and Pharmacology University of Grenoble, France.
- Founder and CEO/CSO of Cardiomedex





### Director, Research and Business Development

- Expert in metabolic diseases since 2007.
- Worked with Novo Nordisk during his PhD in Nutrition and Metabolism, and with Glaxo Smith Kline and Merck as a postdoctoral fellow with Dr. Dan Rader at Upenn, Philadelphia.





# Highly skilled metabolic disease experts working towards innovation, client satisfaction and quality compliance



Estelle Grasset, Ph.D - Project Manager



Natalia Breyner, Ph.D – Project Manager



Claire Bigot, Ph.D, Pharm.D - Project Manager, BD



Pr. Rémy Burcelin – Scientific expert consultant



Emmanuel Brousseau – Team manager



Marjolaine Quinsat - Animal welfare manager



Sura Setau - Quality department manager



Julie Arasse – Administrative department manager







## Drug efficacy testing pipeline

In vitro/ex vivo

In vivo

Your small molecules/peptides /nutraceutics

In vitro/Ex vivo platform: classical cell lines and human organoids

Ex vivo platform: isolated tissues (adipose, muscle)

In vivo drug screening: normal or disease animal models In vivo efficacy:
obese/type 2
diabetic/MASH/nephropathy
/HFpEF/fibrosis animal
models

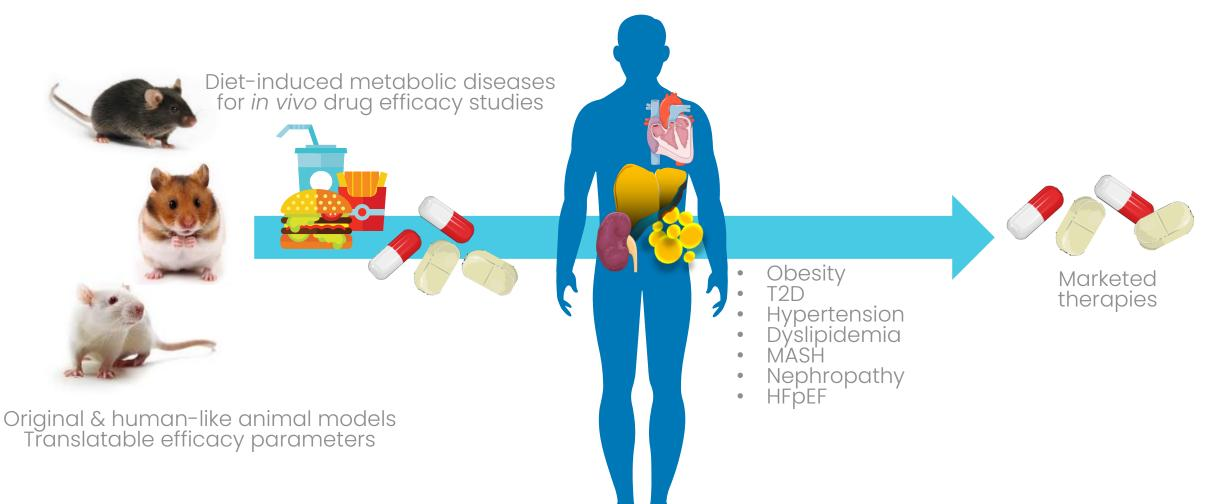
- Cell viability/cytotoxicity
- Gene expression
- Protein/lipids levels
- Glucose uptake
- Fatty acids oxidation
- Blood parameters
- Glucose/insulin/lipid tolerance tests
- Kidney function
- NAFLD/NASH

- Blood/tissue biochemistry
- Glucose/insulin/lipid tolerance tests
- Body composition (Brucker Minispec)
- Energy expenditure (TSE Phenomaster)
- In vivo lipogenesis and reverse cholesterol transport
- Hyperinsulinemic euglycemic clamp
- Kidney glomerular filtration rate
- Echocardiography
- Liver/lungs/kidney/heart histology





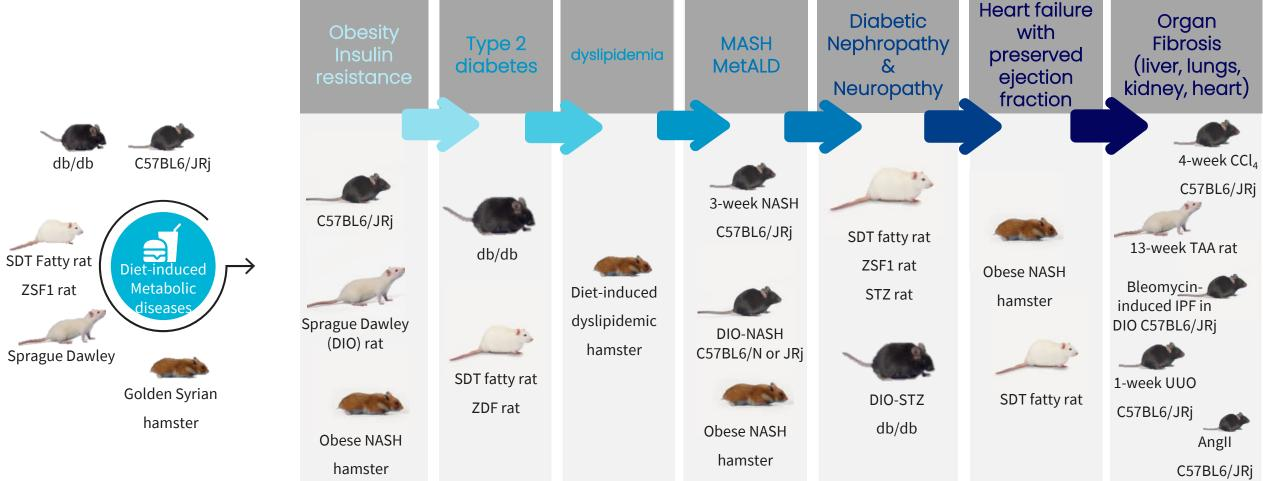
# Translational data: Derisk your drug efficiently and early.







# Innovative animal models developed to optimize and expedite your drug efficacy studies







# Platform To fully characterize your drug candidates mechanism of action and efficacy



#### Colorimetric assays

- Plasma and hepatic Lipids (cholesterol, triglycerides fatty acids)
- Lipoproteins (direct LDL-C and HDL-C assays, lipoprotein FPLC profile, apo A-1, apoB)
- Plasma ALT /AST
- Total ketone bodies
- Glycerol
- Phospholipids
- Albumin
- Creatinine
- Faecal total cholesterol and bile acids



# ELISA and multiplex assays:

- Hormones (insulin, glucagon, adiponectin, Leptin, etc.)
- Cytokines panel (IL-1b, IL-6, MCP-1, TNF-alpha, etc.)



# Western Blot analysis

(WES technology) for any protein. on any sample/tissue.



Microbiome, lipids, bile acids profiling Gene expression by qPCR on any tissue:

- Lipogenesis
- Glucose
   metabolism
- ER and oxidative stress
- Inflammation
- Fibrosis



#### **Histology analysis:**

- H&E
- Sirius Red
- Masson Trichrome
- ORO
- PAS staining
- Immunohistochemistry (F4/80, CD68 ED1, collagen III alpha-SMA, etc.)
- NAS scoring (steatosis, inflammation, hepatocyte ballooning tibrosis) Nephropathy histopathology scoring (glomerulosclerosis interstitial fibrosis, etc.)

## + 25 publications demonstrating Physiogenex expertise in high impact scientific journals

European Journal of Pharmacology 860 (2019) 172537

Contents lists available at ScienceDirect

European Journal of Pharmacology

journal homepage: www.elsevier.com/locate/eipha

Nephropathy in diabetic db/db mice is accelerated by

Sisse Andersen Nørgaard<sup>a,c,1,\*</sup>, François Briand<sup>b,1</sup>, Fredrik Wolfhagen

Elisabeth Douglas Galsgaard<sup>a</sup>, Henrik Søndergaard<sup>a</sup>, Dorte Bratbo Sø

<sup>c</sup> Department of Veterinary Disease Biology, University of Copenhagen, Grønnegårdsvej 15, 1870, Frederiksberg C, Dena

improved by the SGLT2 inhibitor dapagliflozin

#### Arteriosclerosis, Thrombosis, and Vascular Biology

JOURNAL OF THE AMERICAN HEART ASSOCIATION

Upregulating Reverse Cholesterol Transport With Cholesteryl Es Inhibition Requires Combination With the LDL-Lowering Di **Dyslipidemic Hamsters** 

François Briand, Quentin Thieblemont, Elodie Muzotte and T

Arterioscler Thromb Vasc Biol. 2013;33:13-23; originally published on doi: 10.1161/ATVBAHA.112.252932 Arteriosclerosis, Thrombosis, and Vascular Biology is published by the American Greenville Avenue, Dallas, TX 75231 Copyright © 2012 American Heart Association, Inc. All rights re Print ISSN: 1079-5642. Online ISSN: 1524-4636

Metabolism Clinical and Experimental 117 (2021) 15470

Contents lists available at ScienceDirect

#### Metabolism Clinical and Experimental

Elafibranor improves diet-induced nonalcoholic steatohepatitis associated with heart failure with preserved ejection fraction in Golden

François Briand a.\*, Julie Maupoint b, Emmanuel Brousseau a, Natalia Breyner a, Mélanie Bouchet a,

Clément Costard b, Thierry Leste-Lasserre c, Mathieu Petitiean d, Li Chen d, Audrey Chabrat c, Virgile Richard c,

journal homepage: www.metabolismjournal.com





Contents lists available at ScienceDire

Peptides 114 (2019) 44-49

#### **Peptides**

journal homepage: www.elsevier.com/locate/peptides



BZ043, a novel long-acting amylin analog, reduces gastric emptying, food intake, glycemia and insulin requirement in streptozotocin-induced diabetic



Bioneus Bionharmaceutical SA, Rua Visconde de Pirajá, 623, 9th floor, Rio de Janeiro, RJ, 22.410-003, Brazil Federal University of Rio de Janeiro – UFRJ, CCS, Bss24, Ilha do Fundão, 21941-590, Rio de Janeiro, RJ, Brazil National Institute of Science and Technology for Structural Biology and Bioimaging (INBEB-INCT), Federal University of Rio de Janeiro, Rio de Janeiro 21941-590, Brazil Laboratory for Macromolecules, (LAMAC-DIMAV)), Brazilian National Institute of Metrology, Quality and Technology - INMETRO, Rio de Janeiro, Brazil



Article

#### Artemisinins Target GABA Receptor Signaling and

# Alpha cel

#### **Authors** Jin Li, Tamara Casteels, Thomas Frogne, ..., Patrick Collombat, Jacob Hecksher-Sørensen,

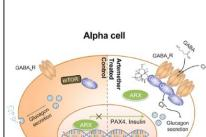
Stefan Kubicek Correspondence

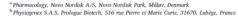
skubicek@cemm.oeaw.ac.at

The anti-malarial drug Artemisinin can drive the in vivo conversion of pancreatic α cells into functional β-like cells through enhanced GABA signaling and may have potential as a therapeutic for diabetes.

#### Impair \alpha Cell Identity

#### **Graphical Abstract**





Full length article

Metabolism Toward Lipid Utilization,

Catabolism

Diabetes 2016;65:2032-2038 | DOI: 10.2337/db16-0049

Syrian hamsters





American Heart

Diabetes Volume 65, July 2016

2032

François Briand, 1 Eric Mayoux, 2 Emmanuel Brousseau, 1 Noémie Burr, 1

Isabelle Urbain, 1 Clément Costard, 1 Michael Mark, 2 and Thierry Sulpice 1


Empagliflozin, via Switching Moderately Increases LDL Cholesterol Levels Through Reduced LDL

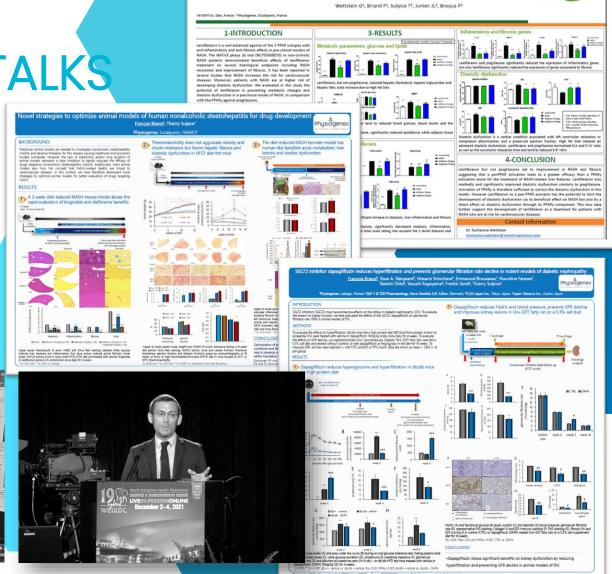
# + 120 POSTERS and TALKS

in international conferences

To make our innovative new services and models known for your drug evaluation success, early.







Lanifibranor improves NASH, fibrosis and diastolic dysfunction in a hamster preclinical model of diet induced NASH





### They trust us



Debiopharm Group\*

















































# High success rate customer satisfaction over the last 3 years: 97.5%

« I can't thank you enough for all your great work and support! It was really nice collaborating with you all and I am very much looking forward to the next collaboration with you! »

- US Pharma customer

« Great working with Physiogenex: great competence in the area, straight answer and very good team available to support all our needs »

– European biotech customer



"Excellent scientific advice provided for the study design. Studies tailored for small biotechs with limited budget. Timelines met, rigor in execution. Indeed a great partner for drug development in the metabolic disease area." – US biotech customer

"High level of expertise and timely discussions duringthe study plan and execution


Very co-operative" - India Pharma customer

"Once again, I would like to appreciate for all your assistance during the study execution and all technical issues that Physiogenex experts helped us to understand. Physiogenex is a very strategic partner and in the future, we certainly will consider you to perform our preclinical studies." – South American Pharma customer

"We really appreciate what you did for our study. A new assay development was successful. The study report was well-documented."

- Korean Pharma customer

# What if we work together? Major steps ahead



#### **FIRST QUOTATION**

- Scientific consulting
- Strategic approach
- Price
- Timeline (study start)
- Study design

#### **CONFIRMATION**

- Price
- Timeline (study start)
- Study plan

#### **STUDY RUN**

- Data production
- Project management

#### **STUDY REPORT**

- Data
- Interpretation
- Scientific & strategic recommandations



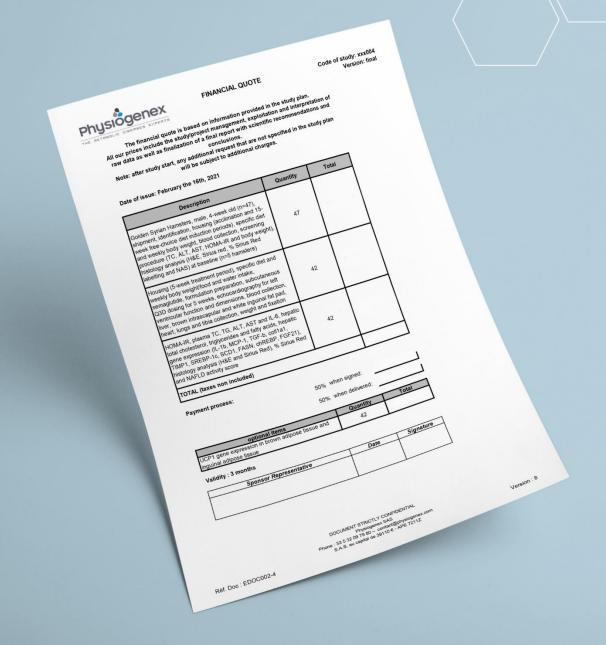






# Quotation and study confirmation

- Discussion with our experts to setup the best cost-effective study design for your drug efficacy project
- 2. An experimental design and quotation are then proposed with study timelines
- 3. Upon you agreement, a study plan is issued and once signed your study starts (2-3 weeks average)





## Study run

- ✓ Studies led by a dedicated project manager
- ✓ Fast and efficient communication: Weekly follow-up
- Raw data delivered as soon as available







### Study report

- A clear description of your study results provided on Word format for your review
- ✓ Includes statistical analysis, data expertise and recommendations to go further with your drug development
- Reporting includes qualitycontrolled data on Excel format, statistics (GraphPad)





Partening with us to launch Your new therapies successfully

Obesity - Type 2 diabetes - Dyslipidemia Inflammation - Diabetic nephropathy - NASH -Fibrosis and cardiovascular complications

- Over 20 years of experience/expertise in drug development with major pharmas & biotechs
- 97.5% customer satisfaction rate
- Unique, translational preclinical models published in major scientific journals
- Time and cost-effective preclinical studies to reach the clinical stage development
- High added value partnering with Cardiomedex
- As R&D studies providers we propose and set-up dedicated tolls/animal models to target your needs







Physiogenex and you



business@physiogenex.com



www.physiogenex.com



